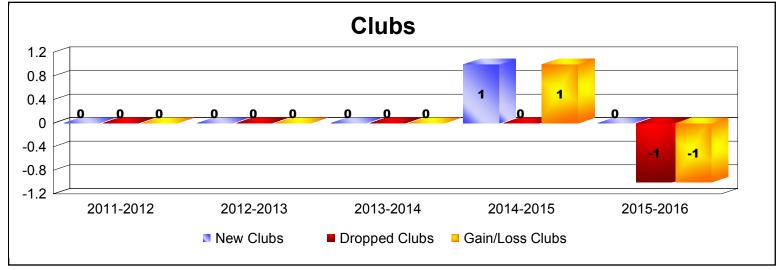
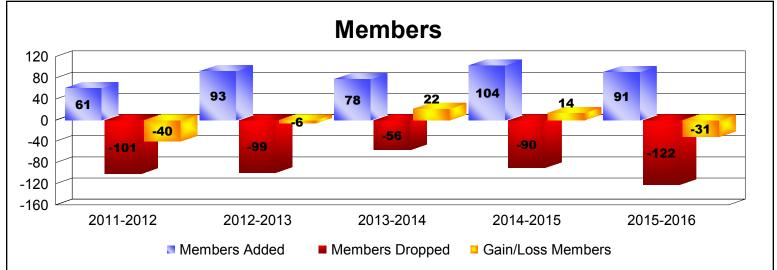
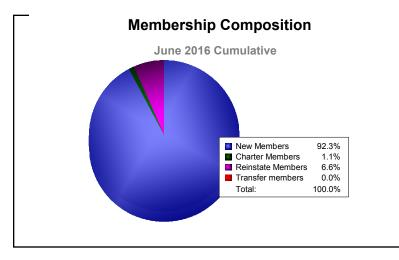
District N 3

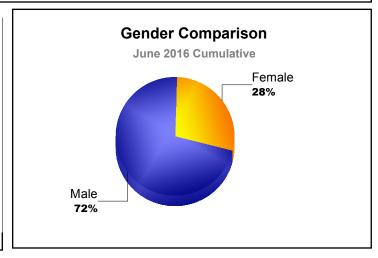
As of June 2016 Cumulative

Year	New Clubs	Dropped Clubs	Gain/ Loss Clubs	New Members	Charter Members	Reinstate Members	Transfer Members	Total Member Added	Total Members Dropped	Gain/ Loss Members
2011-2012	0	0	0	59	0	2	0	61	-101	-40
2012-2013	0	0	0	87	0	5	1	93	-99	-6
2013-2014	0	0	0	68	0	7	3	78	-56	22
2014-2015	1	0	1	73	25	5	1	104	-90	14
2015-2016	0	-1	-1	84	1	6	0	91	-122	-31
Average	0	0	0	74	5	5	1	85	-94	-8









MBR0065 Page 1 of 1 9/15/2016 10:47:09AM